

FOURTH QUARTER 2019

Managed Services and As-a-Service Market Insights

HOSTED BY: JOSEPH FORESI OF CANTOR FITZGERALD

January 14, 2020

Welcome to the 69th Quarterly





Steve Hall
Partner &
President ISG



Clay Calhoun
Partner,
Sourcing Solutions



Owen Wheatley
Lead Partner –
Banking & Financial
Services



Chip Wagner
Chief Executive
Officer, ISG
Automation

Covering the State of the Combined Managed Services & As-a-Service Industry for the Global Commercial Market

Global Combined Market

In 4Q19, Combined Market ACV was up 7% Y/Y; Managed Services was flat; SaaS boosted As-a-Service by 14%.

Americas

Combined Market dipped on mixed results; Managed Services' dropped 18% due to weak BPO and fewer large transactions; strong SaaS pushed As-a-Service up 14%.

EMEA

Combined Market ACV rose 25% Y/Y; several large deals in the U.K. and DACH strengthened Managed Services; As-a-Service ACV stayed in tight range.

Asia Pacific

Combined Market ACV edged up slightly Y/Y; Managed Services plummeted, but tempered by As-a-Service, which makes up nearly 80% of ACV.

At a Glance

Scorecard	4Q19 ACV (\$B)	4Q Y/Y Change	2019 Full Year ACV (\$B)	2019 Full Year Change
Global Commercial Combined Market	13.9	6.7%	55.7	10.3%
Ву Туре				
Managed Services *	6.9	0.1%	27.7	1.6%
As-a-Service	7.0	14.2%	28.0	20.6%
By Region				
Americas Combined	6.7	-3.1%	27.9	8.0%
EMEA Combined	5.2	25.4%	19.0	9.9%
Asia Pacific Combined	2.0	2.3%	8.8	19.7%

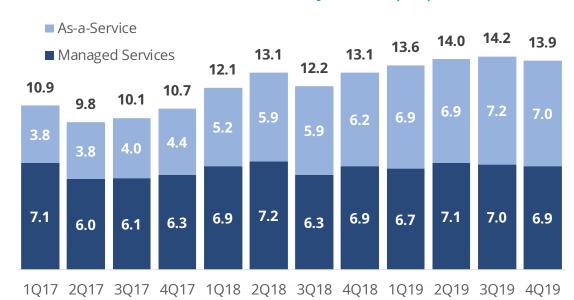
^{*} Managed Services, formerly called Traditional Sourcing, is defined as ITO/BPO, Infrastructure, ADM and Network markets, which we've always reported on.

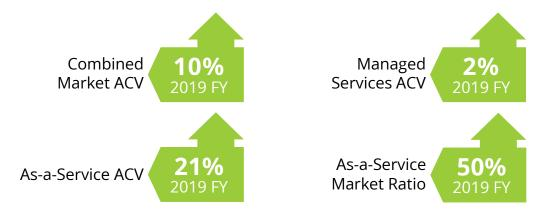
Global Commercial Sector

Contracting Trends

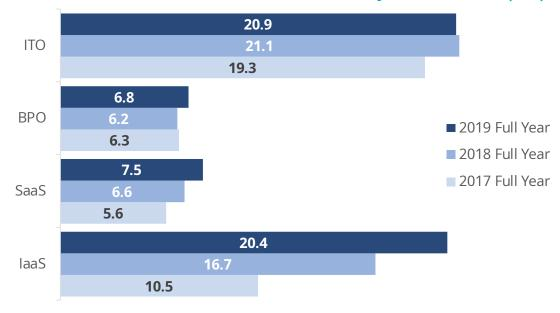
- 4Q19 Combined Market up 7% Y/Y; fifth straight quarter over \$13B.
- Best year ever in 2019 for Managed Services.
- In 2019, both As-a-Service market segments continue with double-digit growth rates.

Combined Market Quarterly ACV (\$B)





Global Commercial Sector ACV by Function (\$B)




Digital Trends in Managed Services

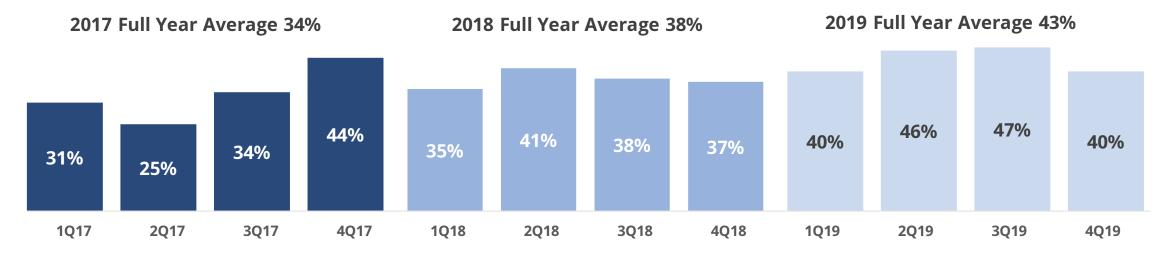
Contracting Trends

- During 2019, 43% of transactions awarded in the Broader Market have digital-based scope, and there is sizable growth potential going forward.
- Total ACV of deals with digital scope increased by 17% for the year; compares to overall decline of 8% for non-digital deals.

Managed Services: Percent of Broader Market Awards With Digital Scope (Based on ACV)

Key Performance Metrics









Service & Technology Provider Standouts – GLOBAL

Our Contracts Knowledgebase™ is used to determine placements based on the annual value of commercial contracts awarded in the past 12 months.

The	Big 15	The Bui	lding 15	The Break	through 15	The Bo	oming 15
Reven	ues > \$10B	Revenues \$3B-\$10B		Revenues \$1B-\$3B		Reven	ues <\$1B
Managed Serv	ices Market						
Accenture Atos * BT * Capgemini Cognizant	DXC Technology IBM Global Services Infosys NTT Data TCS	Alight Solutions Amdocs Bechtle Computacenter *Genpact	HCL Tech Mahindra Teleperformance T-Systems Wipro	Atento * Axians JLL LTI Mindtree MITIE *	Mphasis NS Solutions Sutherland Tieto Unisys Virtusa	Birlasoft CSG Systems * Ensono EXL * NNIT A/S *	Persistent Systems* Posco ICT Startek WNS Zensar Technologies
As-a-Service N	Market						
Alibaba Amazon Web Services Google	Microsoft Salesforce	Adobe Systems Equinix ServiceNow	United Internet Workday	Athenahealth * Autodesk Digital Realty		Atlassian CyrusOne DocuSign	Flexential Hubspot * OVH

^{*} New to leaderboard in 4Q19

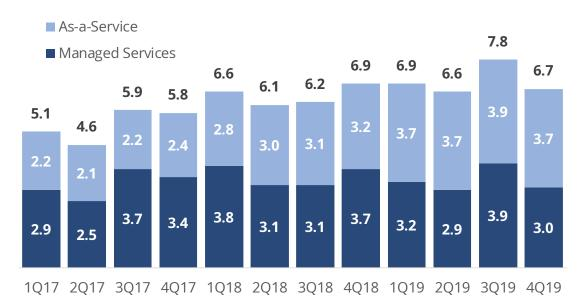


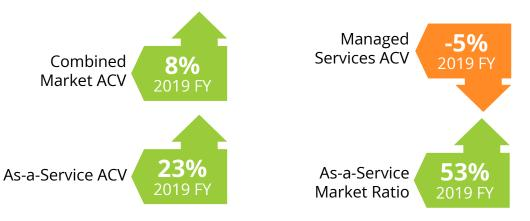
Americas Commercial Sector

Contracting Trends

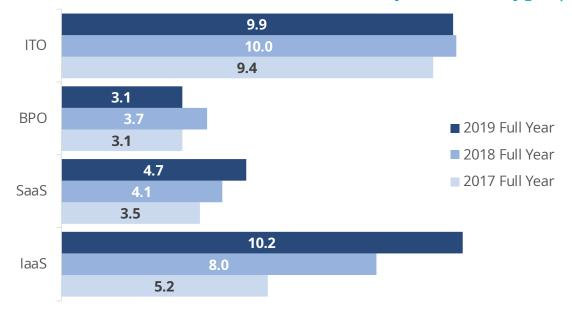
- 4Q19 Combined Market fell 3% Y/Y on softer Managed Services results.
- During 2019, ITO fell 1%; Applications fell slightly but infrastructure awards were up 6.5% on strong network activity.
- As-a-Service accounted for over 50% of Combined Market ACV for the first time ever.

Combined Market Quarterly ACV (\$B)





Americas Commercial Sector ACV by Service Type (\$B)





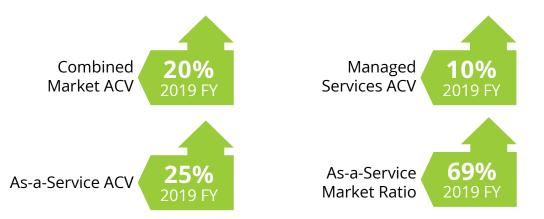
Asia Pacific Commercial Sector

Contracting Trends

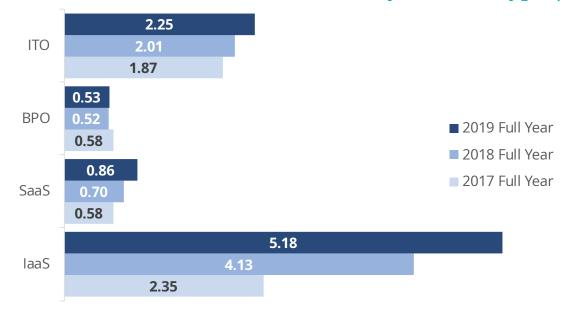
- 4Q19 Combined Market up 2% on strong as-a-service activity in China was offset by softer Managed Services activity.
- For the year, ITO had its best performance since 2014.
- Both SaaS and laaS grew by over 20% in 2019.

Combined Market Quarterly ACV (\$B)





Asia Pacific Commercial Sector ACV by Service Type (\$B)

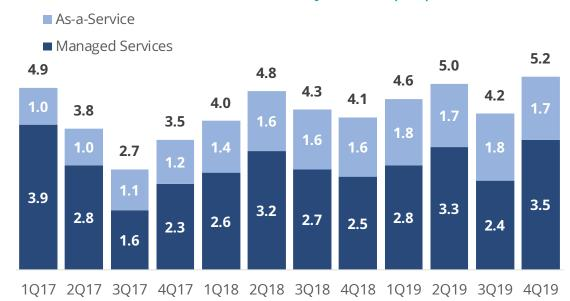


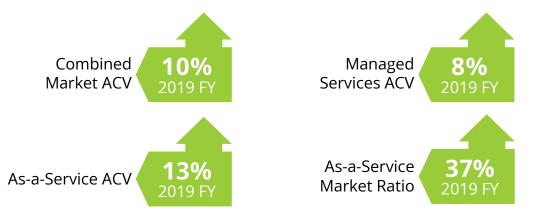
EMEA Commercial Sector

Contracting Trends

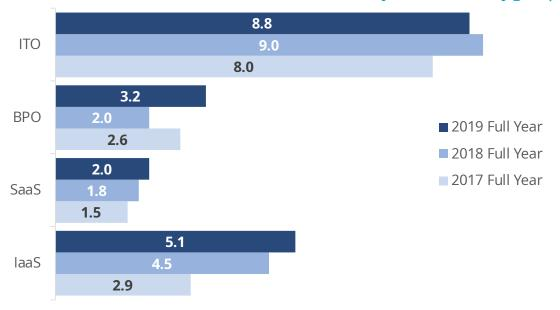
- 4Q19 was a record-setting quarter for Combined Market; only second time ever to surpass \$5B in ACV.
- Strongest Managed Services result since 1Q17; UK and DACH both produced \$1B fourth quarters.
- Close battle for market share developing between Microsoft Azure and AWS in public cloud infrastructure.

Combined Market Quarterly ACV (\$B)





EMEA Commercial Sector ACV by Service Type (\$B)





Global Commercial Sector Industry Award Trends

2019 Full Year Growth	Global Market 2019 Full Year	Business Services	Retail & Consumer Packaged Goods	Energy	Financial Services	Healthcare & Pharma	Manufacturing	Telecom & Media	Travel, Transport Leisure
	\$55.7B ACV	\$9.6B ACV	\$6.6B ACV	\$3. 4 B ACV	\$11.4B ACV	\$5.7B ACV	\$8.1B ACV	\$5.9B ACV	\$4.9B ACV
Combined Market	10%	14%	4%	-13%	7%	16%	8%	39%	14%
Managed Services	2%	-4%	-18%	-24%	0%	15%	-1%	64%	1%
As-a-Service	21%	19%	24%	20%	22%	17%	20%	12%	29%
Americas	8%	20%	-2%	-4%	3%	8%	-5%	31%	18%
EMEA	10%	0%	4%	-18%	14%	43%	1%	59%	13%
Asia Pacific	20%	14%	25%	-12%	-2%	18%	80%	26%	7%





FOURTH QUARTER 2019

Emerging Trends in Banking & Financial Services

"There is an incredible amount of transformation going on in the banking business."



Owen Wheatley
Lead Partner –
Banking & Financial
Services

Banking and Financial Services – Macro Factors

Flatlining Revenues



Regulatory Pressures



High Levels of Geographically Diverging Regulation

Focus on Supervision vs. New Rules

Customer Experience Is Key



Competition

Unprecedented Competition



The Battle for Talent

Identifying, Acquiring, & Retaining Talent Is CRUCIAL
Data Science, Innovation & Product Development Are Key Differentiators

Banking and Financial Services – Technology Trends


Customer

Centricity

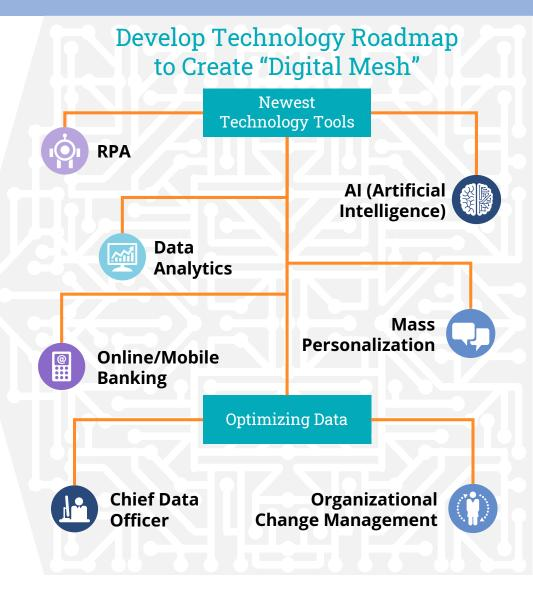
Customer Demands



Leveraging Existing Technology Effectively



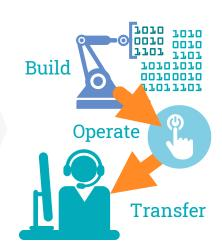




Banking and Financial Services – Provider Implications







Be Creative!

Banks want to hear your ideas and thoughts on innovation



* ISG Index™ Insider

46

Automation of knowledge work is going to have a large impact on the overall economy during the next couple of decades

4Q19 ISG Index™ Inside Track from

isg Insights



Chip Wagner
Chief Executive
Officer, ISG
Automation

imagine your future®

ISG Confidential. © 2020 Information Services Group, Inc. All Rights Reserved. Proprietary and Confidential. No part of this document may be reproduced in any form or by any electronic or mechanical means, including information storage and retrieval devices or systems, without prior written permission from Information Services Group, Inc.

Explosive Growth in RPA Software Market

UI Path


Raised \$1B Total Valuation \$8B

Automation Anywhere

Raised over \$840M Nearly \$7B valuation

Blue Prism

Went public 2016 Market Cap of \$1.1B US






Breaking Through the RPA Wall

70% Companies have implemented RPA

59% Companies automated less than 20 processes

12% Automated 50 or more processes





An Effective Automation Center of Excellence

Defines strategy and operating model, lays the foundation for building and supporting bots and establishes metrics and reporting standards

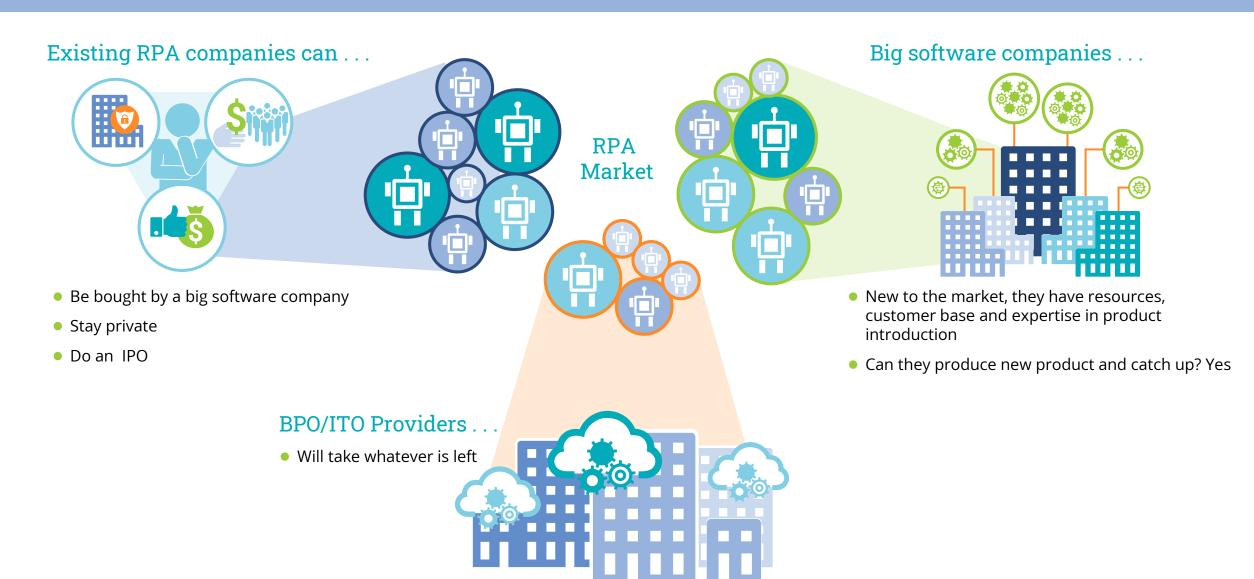
Average Utilization of BOTS Is Only







Implications: RPA Software and Managed Services Providers



4Q 2019 ISG Index – Summary and Outlook

2019 Summary

Combined Market

Combined Market had healthy growth; 2% gain in Managed Services; 21% increase in As-a-Service.

Managed Services

Managed Services achieved highest ever annual results at \$27.7B globally, however, we continue to observe variability in contract award activity each quarter.

Digital-based ACV grew at 17%, outperforming the overall Broader Market.

As-a-Service

All three regions reached new highs; laaS showed inconsistent growth rates.

2020 Outlook

Services Market Forecast

Largest service providers are rebalancing strategies; watch to see who will choose digital-led transactions, and who will pursue legacy deal flow.



As-a-Service Market Forecast

AWS and Microsoft battle for market share supremacy in Europe; watch what will happen as China-based providers and Google Cloud expand beyond their comfort zones.



Want to Ask a Question?



- 1. Click the "Listen by Phone" button.
- 2. The phone number and passcode will appear, and the web streaming to your computer will be automatically muted.
- 3. After you dial in, the operator will ask you for your name and company.
- 4. Now press *1 to be added to the queue.

Your Webcast Screen







Steven Hall President, ISG EMEA and Partner, ISG Digital Services +44 7384 259676

Like to Learn More?



Will Thoretz Global Leader, Corporate Communications and Brand +1 203 517 3119 will.thoretz@isg-one.com



Chip Wagner Chief Executive Officer, ISG Automation +1 214 923 5400 chip.Wagner@isg-one.com

Thank You



Stanton Jones Director, Principal Analyst ISG Research +1 281 795 2636 stanton.jones@isg-one.com



Partner, ISG Sourcing Solutions & FutureSource™ Leader +1 512 810 3817 clay.calhoun@isg-one.com



Owen Wheatley Lead Partner - Banking & Financial Services +44 7879 414490 owen.wheatley@isg-one.com





FOURTH QUARTER 2019

Appendix

TECHNOLOGY PROVIDER STANDOUTS

4Q/Full Year 2019 TCV Scorecard



ISG Confidential. © 2020 Information Services Group, Inc. All Rights Reserved.

Proprietary and Confidential. No part of this document may be reproduced in any form or by any electronic or mechanical means, including information storage and retrieval devices or systems, without prior written permission from Information Services Group, Inc.



Service & Technology Provider Standouts – AMERICAS

Our Contracts Knowledgebase™ is used to determine placements based on the annual value of commercial contracts awarded in the past 12 months.

The	Big 15	The Bu	ilding 15	The Breakt	through 15	The Bo	oming 15
Reven	ues > \$10B	Revenues \$3B-\$10B		Revenues \$1B-\$3B		Revenues <\$1B	
Managed Serv	ices Market						
Accenture AT&T * Capgemini CBRE Cognizant	DXC Technology IBM Global Services Infosys NTT DATA TCS	Alight Solutions* Amadeus * Amdocs * Concentrix	HCL OptumInsight Tech Mahindra Teleperformance * Wipro	Atento Athenahealth* EPAM Systems JLL LTI Mindtree * Mphasis	Sutherland * Sykes TTEC Unisys Virtusa WEX *	Birlasoft CSG Systems Ensono EXL	Persistent Systems* Startek WNS Global Services Zensar Technologies
As-a-Service N	Market						
Amazon Web Services Google	Microsoft Salesforce SAP	Adobe Systems Equinix Paychex *	ServiceNow SS&C Technologies Workday	Autodesk	Digital Realty	CeridianHCM * CyrusOne Docusign * Flexential	Paycom Proofpoint RingCentral

^{*} New to leaderboard in 4Q19





Service & Technology Provider Standouts – EMEA

Our Contracts Knowledgebase™ is used to determine placements based on the annual value of commercial contracts awarded in the past 12 months.

The	Big 15	The Bui	ilding 15	The Break	through 15	The Bo	oming 15	
Revenu	ues > \$10B	Revenues	s \$3B-\$10B	Revenue	s \$1B-\$3B	Reven	nues <\$1B	
Managed Servi	ices Market							
Accenture Atos BT Capgemini CBRE Cognizant	DXC Technology IBM Global Services Infosys ISS Global A/S TCS	Alight Solutions * Amdocs Bechtle Computacenter HCL	Orange Business Services SopraSteria Tech Mahindra Teleperformance T-Systems Wipro	Alten Altran Asseco * Axians Cancom Fiducia IT AG Finanz Informatik	GFI Informatique JLL LTI MITIE Tieto Unisys Webhelp	Allgeier SE Comarch Datagroup AG Devoteam EXL * Fastweb * HGS *	NNIT A/S QIWI QUEST Global Reply SpA SVA System Vertrieb Alexander GmbH WNS	
As-a-Service M	As-a-Service Market							
Amazon Web Services Google	Microsoft SAP	Adobe Systems Equinix	United Internet VMWare *	Auto	desk	(OVH	

^{*} New to leaderboard in 4Q19





Service & Technology Provider Standouts – Asia Pacific

Our Contracts Knowledgebase™ is used to determine placements based on the annual value of commercial contracts awarded in the past 12 months.

	Big 15 es > \$10B	The Buil			through 15 s \$1B-\$3B	The Boo Revenue	
Managed Servi	ces Market						
Accenture Cognizant DXC Technology Fujitsu	Hitachi IBM Global Services Infosys NTT Data TCS	Amadeus * Amdocs Genpact HCL ITOCHU Techno-Solutions Nomura Research Institute	Sabre Samsung SDS Sodexo Tech Mahindra Telstra TIS Intec Wipro Limited	Digital China JLL Mphasis Neusoft * Nihon Unisys	NS Solutions SCSK Sutherland transcosmos Unisys	21Vianet Group * Beyondsoft ChinaSoft Fuji Soft PLDT	Posco ICT Relia Shinsegae I&C Taiji Computer WNS
As-a-Service M	arket						
Alibaba Amazon Web Services China Telecom *	Google Microsoft Tencent	Adobe S Equi		Autodesk Digital Realty * PTC Sage Teradata *		Atlassian Automation Anywhere * Kingdee	Veeva Systems Xero

^{*} New to leaderboard in 4Q19



4Q/2019 TCV Scorecard

The ISG Index has moved to TCV as the primary measure of the broader market. We will continue to provide a high-level TCV view of the market via a scorecard analysis.

Scorecard	4Q19 TCV (\$B)*	4Q Year-to-Year Change	2019 Full Year TCV (\$B)*	Year-to-Year Change				
Global Commercial Combined Market	33.8	8%	135.5	9%				
By Type								
Managed Services	22.4	3%	92.5	6%				
As-a-Service	11.3	20%	43.1	19%				
ITO	14.5	9%	66.5	5%				
ВРО	8.0	-6%	26.0	6%				
laaS	4.8	8%	20.4	23%				
SaaS	6.5	31%	22.6	15%				
By Region								
Americas Combined	14.8	-13%	62.0	-2%				
EMEA Combined	15.7	52%	56.0	20%				
Asia Pacific Combined	3.4	-15%	17.5	24%				

^{*}Contracts with TCV ≥ \$25M from the ISG Contracts Knowledgebase™





ISG (Information Services Group) (Nasdaq: III) is a leading global technology research and advisory firm. A trusted business partner to more than 700 clients, including more than 70 of the top 100 enterprises in the world, ISG is committed to helping corporations, public sector organizations, and service and technology providers achieve operational excellence and faster growth. The firm specializes in digital transformation services, including automation, cloud and data analytics; sourcing advisory; managed governance and risk services; network carrier services; strategy and operations design; change management; market intelligence and technology research and analysis. Founded in 2006, and based in Stamford, Conn., ISG employs more than 1,300 digital-ready professionals operating in more than 20 countries—a global team known for its innovative thinking, market influence, deep industry and technology expertise, and world-class research and analytical capabilities based on the industry's most comprehensive marketplace data.